

MONTHLY MEMBERSHIP PROGRESS REPORT

District 5M 3

Results as of: 02/28/2018

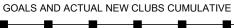
GMT CA

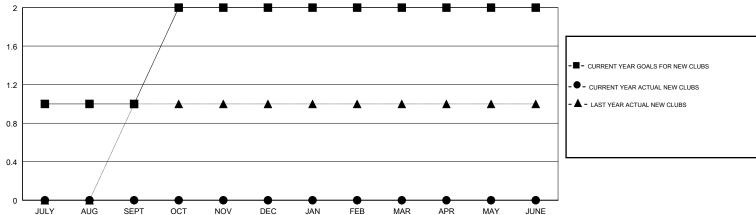


MICHAEL MOLENDA

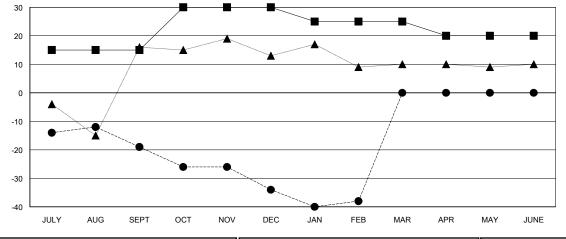
LOCATION MINNESOTA

Clubs			Members				
RESULTS FOR 2017-2018				RESULTS FOR 2017-2018			
QUARTER	NEW CLUB GOAL	NEW CLUBS	DROPPED CLUBS	QUARTER	MEMBER GROWTH NET GOAL	MEMBER GROWTH ACTUAL	DROPPED MEMBERS ACTUAL (including transfers)
JULY/AUG/SEPT	1	0	0	JULY/AUG/SEPT	15	20	39
OCT/NOV/DEC	1	0	0	OCT/NOV/DEC	15	18	33
JAN/FEB/MAR	0	0	0	JAN/FEB/MAR	-5	21	22
APR/MAY/JUNE	0	0	0	APR/MAY/JUNE	-5	0	0









■-	MEMBER GROWTH NET GOAL
•-	MEMBER GROWTH ACTUAL

LAST YEAR MEMBERSHIP ACTUAL

DROPPED CLUBS: 0	
DROPPED MEMBERS	
DECEASED	9
CLUB CANCELLED	0
OTHER	85
TOTAL	94

18 CLUBS OF 42 ADDED 1 OR MORE	GENDER DISTRIBUTION	
NEW MEMBERS	MALE	954
	FEMALE	276
	Women Percentag	e Fiscal Year (

	<u></u>	
MALE	954 (77.56%)	
FEMALE	276 (22.44%)	
Women Percentag	e Fiscal Year Goal: 25%	
TOTAL FAMILY UNIT	MEMBERS	190
FAMILY MEMBERS P.	AYING HALF	95
DUES		

CLICK HERE FOR CUMULATIVE

MEMBERSHIP DATA